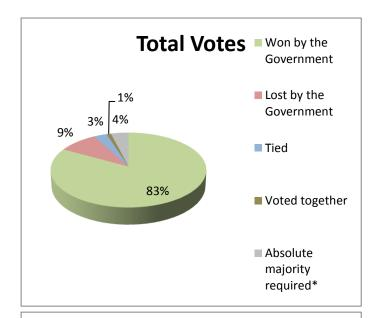
Voting records from the House of the 43rd Parliament – from 29/9/10 to 7/7/11

Total Number of Votes:	134
Total Number of Votes:	134

Won by the Government:	111	83%
Lost by the Government:	13	9%
Tied:	4	3%
Voted together:†	1	1%
Absolute majority required:*	5	4%



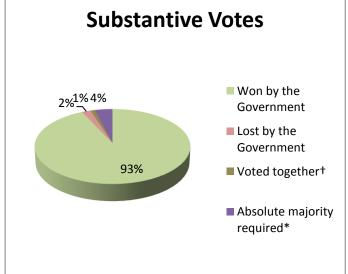
Number of Substantive Votes: 86 64%

Won by the Government: 80 93%

Lost by the Government: 2 2%

Voted together:† 1 1%

Absolute majority required:* 3 4%



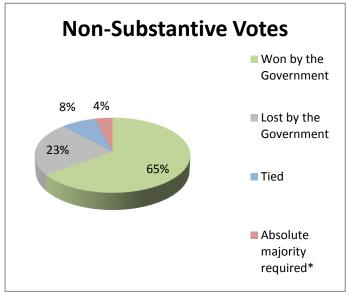
Number of Non-Substantive Votes: \$\pm\$ 48 34%

Won by the Government: 31 65%

Lost by the Government: 11 23%

Tied: 4 8%

Absolute majority required:* 2 4%



^{*} Non-substantive motions defeated on the basis that an absolute majority of all those eligible (rather than present) to vote was not reached.

[†] One occasion where the Government and Opposition voted together against the independents.

[‡] Votes of a largely procedural nature (not encompassing amendments to substantive legislation). Does not include motions to censure the Prime Minister.

