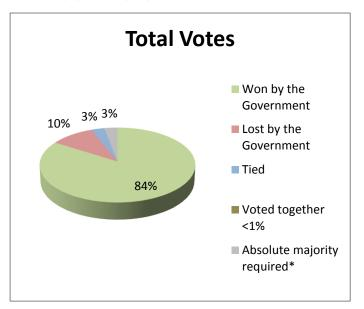
Voting records from the House of the 43rd Parliament – from 29/9/10 to 3/11/11

Total Number of Votes: 195

Won by the Government:	164	84%
Lost by the Government:	19	10%
Tied:	5	3%
Voted together:†	1	<1%
Absolute majority required:*	6	3%



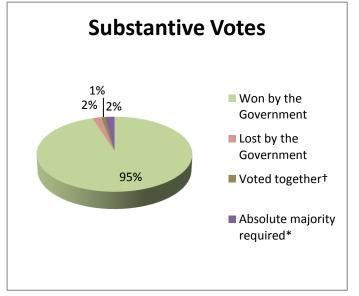
Number of Substantive Votes: 125 64%

Won by the Government: 119 95%

Lost by the Government: 2 2%

Voted together:† 1 <1%

Absolute majority required:* 3 2%



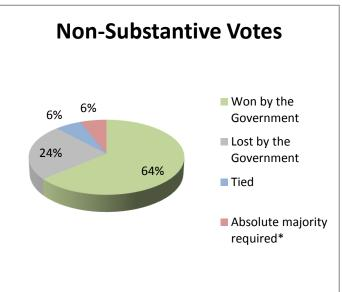
Number of Non-Substantive Votes: ‡ 70 36%

Won by the Government: 45 64%

Lost by the Government: 17 24%

Tied: 4 6%

Absolute majority required:* 4 6%



^{*} Non-substantive motions defeated on the basis that an absolute majority of all those eligible (rather than present) to vote was not reached.

[†] One occasion where the Government and Opposition voted together against the independents.

[‡] Votes of a largely procedural nature (not encompassing amendments to substantive legislation). Does not include motions to censure the Prime Minister.

