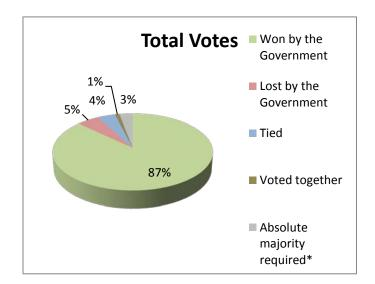
Voting records from the House of the 43rd Parliament – from 29/9/10 to 24/3/11

Total Number of Votes:	79	
Won by the Government:	69	87%
Lost by the Government:	4	5%
Tied:	3	4%
Voted together:	1	1%
Absolute majority required:	2	3%

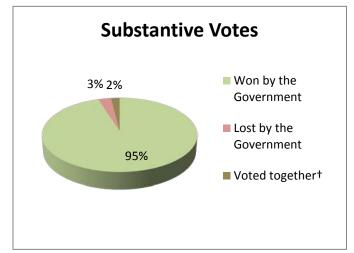


Number of Substantive Votes: 59 75%

Won by the Government: 56 95%

Lost by the Government: 2 3%

Voted together: 1 2%



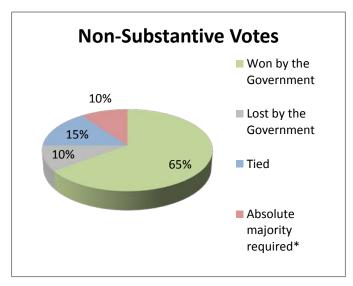
Number of Non-Substantive Votes‡: 20 25%

Won by the Government: 13 65%

Lost by the Government: 2 10%

Tied: 3 15%

Absolute majority required: 2 10%



^{*} Non-substantive motions defeated on the basis that an absolute majority of all those eligible (rather than present) to vote was not reached.

 $[\]mbox{\dag}$ One occasion where the Government and Opposition voted together against the independents.

[‡] Votes of a largely procedural nature (not encompassing amendments to substantive legislation). Does not include motions to censure the Prime Minister.

Voting records from the House of the 43rd Parliament – from 29/9/10 to 24/3/11

